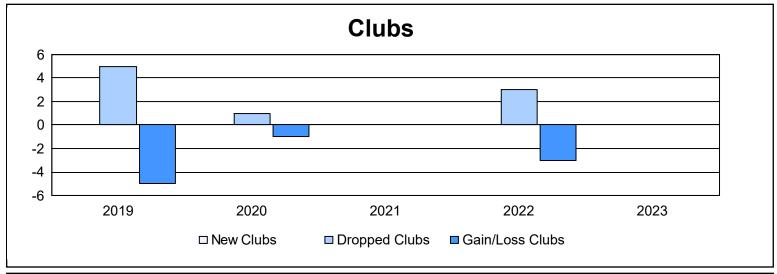
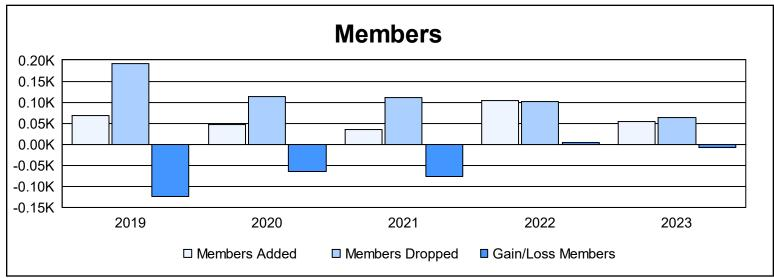
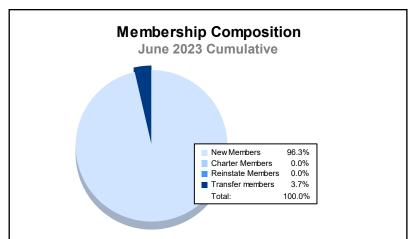
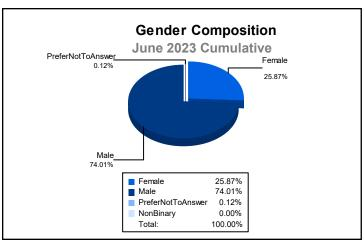
District 9 NC As of June 2023 Cumulative

Year	New Clubs	Dropped Clubs	Gain/ Loss Clubs	New Members	Charter Members	Reinstate Members	Transfer Members	Total Member Added	Total Members Dropped	Gain/ Loss Members
2018-2019	0	5	-5	48	1	2	17	68	192	-124
2019-2020	0	1	-1	42	0	1	4	47	113	-66
2020-2021	0	0	0	29	0	4	1	34	111	-77
2021-2022	0	3	-3	79	1	3	21	104	101	3
2022-2023	0	0	0	52	0	0	2	54	63	-9
Average	0	2	-2	50	0	2	9	61	116	-55









MBR0065 Page 2 of 2 10/6/2023 2:54:07PM